Product Datasheet

28-port 10G Uplink Managed Industrial PoE Switch

(ONV-IPS58028PFM)



OVERVIEW

The ONV-IPS58028PFM is a 10G uplink managed industrial PoE switch independently developed by ONV. It has 24*10/100/1000Base-T adaptive RJ45 ports and 4*1/10G uplink SFP+ fiber ports. Port 1-24 can support IEEE 802.3 af/at PoE standard and single port PoE power reaches 30W. As a PoE power supply device, it can automatically detect and recognize the power-receiving equipment that meets the standard and supply power through the network cable. It can supply power to PoE terminal equipment such as wireless AP, IP camera, VoIP, and industrial sensors through the network cable, and meet the network environment that needs a high-density PoE power supply. It is suitable for intelligent transportation, rail transit, power industry, mining, petroleum, and industrial scenes such as shipping, metallurgy, and green energy construction forming a cost-effective, stable, and reliable communication network.

The ONV-IPS58028PFM has L3 network management function, supports IPV4/ IPV6 management, dynamic/ static routing forwarding, complete security protection mechanism, perfect ACL/ QoS policy, and rich VLAN functions for easy management and maintenance. It supports multiple network redundancy protocols STP/ RSTP/ MSTP (<50ms) and (ITU-T G.8032) ERPS (<20ms) to improve link backup and network reliability. When the

one-way network fails, the communication can be quickly restored to ensure the uninterrupted communication of important applications. According to application needs, PoE power supply management, port management, routing address management, port flow control, VLAN division, IGMP, security policy, and other application service configurations are performed through Web, CLI, SNMP, Telnet, and other network management methods.

FEATURE

■ Gigabit access, uplink 1/10G SFP+ fiber port

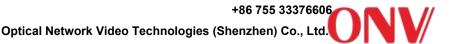
- Support non-blocking wire-speed forwarding.
- ♦ Support full-duplex based on IEEE802.3x and half-duplex based on Backpressure.
- ♦ Support Gigabit RJ45 port and uplink 1/10G SFP+ fiber port combination, which enables users to flexibly build networking to meet the needs of various scenarios.

■ Smart PoE power supply

- PoE network management, realize PoE port power allocation, priority setting, port power status viewing, time scheduling, etc.
- Comply with IEEE 802.3 af/at PoE standard, automatically identify PoE devices for power supply, and not damage non-PoE devices.
- 24*10/100/1000Base-T RJ45 ports, meeting the needs of security monitoring, teleconferencing system, wireless coverage, and other scenarios.
- Priority system for PoE port, it will supply power to the high priority level port first when the power budget is insufficient and avoid overwork of the device.

Security

- Port isolation and storm control.
- ♦ IP+MAC+port+VLAN quadruple flexible combination binding function.
- 802.1X authentication provides authentication functions for LAN computers and
 controls the authorization status of controlled ports according to the authentication
 results.



Strong business processing capability

- Support ERPS ring network and STP/ RSTP/ MSTP to eliminate layer 2 loops and realize link backup.
- Support IEEE802.1Q VLAN, Users can flexibly divide VLAN, Voice VLAN, and QinQ configuration according to their needs.
- Support static and dynamic aggregation to effectively increase link bandwidth, realize load balancing, link backup, and improve link reliability.
- Support QoS, port-based, 802.1P-based and DSCP-based three priority modes and four queue scheduling algorithms: Equ, SP, WRR, and SP+WRR.
- Support ACL to filter data packets by configuring matching rule processing operations and time permissions, and provide flexible security access control policies.
- ♦ Support IGMP SnoopingV1/V2/V3 multicast protocol IGMP to meet the multi-terminal high-definition video surveillance and video conference access requirements.

Stable and reliable

- ♦ CCC, CE, FCC, RoHS.
- ♦ Self-developed power supply, high redundancy, providing a long-term and stable PoE power output.
- ♦ The user-friendly panel can show the device status through the LED indicator of PWR, SYS, Link, and PoE.
- ♦ Low power consumption, with fan, galvanized steel metal housing, and excellent heat dissipation to ensure stable operation of the switch.

■ Easy O&M management

- ♦ Support NMS platform cluster management.
- Support CPU monitoring, memory monitoring, Ping detection, and cable length detection.
- ♦ Support RMON, system log, and port traffic statistics to facilitate network optimization and transformation.



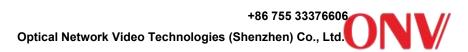
- Support HTTPS, SSLV3, SSHV1/V2, and other encryption methods, making management more secure.
- Support LLDP to facilitate the network management system to query and judge the communication status of the link.
- Support Web network management, CLI command line (Console, Telnet), SNMP (V1/V2/V3) and other diversified management and maintenance.

TECHNICAL SPECIFICATION

Model	ONV-IPS58028PFM	ONV-IPS58028PFM-at
Interface Characteristics		
	2*AC100-240V input ports	
	Power failure alarm switch port (FAUL	T)
Fixed Port	1*Console RS232 port (115200, N, 8,1)
TIXEU FOIL	4*1/10G uplink SFP+ fiber ports (Data	
	24*10/100/1000Base-T PoE ports (Da	ta/ Power)
	2*DC48-57V input ports (support rever	rse polarity protection)
Ethernet Port	Port 1-24 can support 10/100/1000Bas	se-T(X) auto-sensing, full/ half duplex
Ethernet Fort	MDI/ MDI-X self-adaption	
	10BASE-T: Cat3,4,5 UTP (≤100 meter	rs)
Twisted Pair Transmission	100BASE-TX: Cat5 or later UTP (≤100) meters)
	1000BASE-T: Cat5e/6 or later UTP (≤	100 meters)
Optical Fiber Port	1/10G SFP+ optical fiber port, default	no include optical module (optional
Optical Fibel Fort	single-mode/ multi-mode, single fiber/	dual fiber optical module. LC)
Optical Fiber Port	Turbo overclocking 2.5G optical modu	le expension and ring network
Expansion	Turbo overclocking 2.5G optical modu	le expansion and mig network
Ontical Cable/ Distance	Multi-mode: 850nm/ 0-550m, 850nm/ 0	0-300m(10G), Single-mode: 1310nm/
Optical Cable/ Distance	0-40km, 1550nm/ 0-120km.	
Chip Parameter		

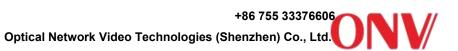
Network Management Type	L3	
	IEEE 802.3 10BASE-T, IEEE 802.3i 1	0Base-T, IEEE 802.3u 100Base-TX,
Network Protocol	IEEE 802.3ab 1000Base-T, IEEE 802.3z 1000Base-X, IEEE 802.3ae	
	10GBase-LR/SR, IEEE 802.3x	
Forwarding Mode	Store and Forward (Full wire speed)	
Switching Capacity	128Gbps (non-blocking)	
Forwarding Rate@64byte	95.23Mpps	
CPU	800M	
DRAM	1G	
FLASH	128M	
MAC	16K	
Buffer Memory	12M	
Jumbo Frame	12K	
I ED Indicator	Power: PWR(Yellow), System: SYS (Yellow), Network: Link (Yellow), PoE:	
LED Indicator	PoE (Green), Fiber port: L/A (Green)	
Reset Switch	Yes, press and hold the switch for 10 seconds and release it to restore the	
Reset Switch	factory settings	
PoE& Power Supply		
PoE Port	Port 1-24	
PoE Management	PoE working status display, Port PoE	on/off, af/at power distribution
Power Supply Pin	1/2 (+) 3/6(-)	
Max Power Per Port	30W, IEEE 802.3 af/at	
Total PWR/ Input Voltage	2*400W/ (AC100-240V)	2*600W /(AC100-240V)
Power Consumption	Standby<20W, full Load<380W	Standby<22W, full Load<600W
Power Supply	Built-in power supply, AC100~240V	Built-in power supply, AC100~240V
rower Suppry	50-60Hz, 5.0A	50-60Hz, 6.6A
Power Input Port	Alarm switch port, 2*AC power input ports, 2*DC48-57V input ports	
Power Input Port	Dual input power port design: AC power supply priority to support	

	anti-reverse connection protection, an	d automatically switches to DC
	connection when power fails.	
Physical Parameter		
Operation Temp/ Humidity	-40°C~+75°C, 5%~90% RH non cond	ensing
Storage Temp/ Humidity	-40°C~+85°C, 5%~95% RH non cond	ensing
Dimension (L*W*H)	440*378*44.5mm	
Net /Gross Weight	5.4kg/ 6.2kg	6.2kg/ 7.0kg
Installation	Desktop, 1U/19" cabinet	
Certification& Warranty		
	IEC61000-4-3 (RS): 10V/m (80-1000N	1Hz)
	FCC Part 15/CISPR22 (EN55022): Cla	ass A
	IEC61000-6-2 (Common Industrial Standard)	
	IEC61000-4-9 (Pulsed magnet field): 1000A/m	
	IEC61000-4-10 (Damped oscillation): 30A/m 1MHz	
	IEC61000-4-12/18 (Shockwave): CM2.5kV, DM1kV	
Lightning Protection	Protection level: IP30, Lightning protection	ction: 6KV 8/20us
	IEC61000-4-4(EFT): Power cable: ±4kV, data cable: ±2kV	
	IEC61000-4-16 (Common-mode trans	mission): 30V, 300V, 1s
	IEC61000-4-2 (ESD): ±8kV contact discharge, ±15kV air discharge	
	IEC61000-4-6 (Radio frequency transmission): 10V(150kHz~80MHz)	
	IEC61000-4-8 (Power frequency magnetic field): 100A/m, 1000A/m, 1s-3s	
	IEC61000-4-5 (Surge): Power cable: 0	CM±4kV/ DM±2kV, data cable: ±4kV
Mechanical Properties	IEC60068-2-6 (Anti Vibration), IEC600	068-2-27 (Anti Shock), IEC60068-2-32
iviechanical i Toperties	(Free Fall)	
Certification	CE mark, commercial, CE/LVD EN623	368-1, FCC Part 15 Class A, RoHS
Warranty	5 years, lifelong maintenance.	
Network Management Fea	iture	
Interface	Port real-time flow management (Flow Interval)	
Interface	Broadcast storm suppression based on port rate	



	Optical port SFP module DDMI real-time digital diagnosis
	Port EEE Green Ethernet Energy-Saving configuration and status view
	IEEE 802.3x flow control (Full duplex), Port exception protection mechanism
	Limit the rate of incoming and outgoing packet traffic, mini granularity
	is16Kbps and max is 1Gbps
	IPV4/ IPV6 VRRP, max is 255 group
	IPV4/ IPV6 VLANIF port, max128 entries
	Pingv6, Telnetv6, TFTPv6, DNSv6, ICMPv6
	IPV4/ IPV6 static route/ default route, max128 entries
	IPV4 dynamic routing, RIPv1/v2, OSPFv2, routing 4000 entries
L3 Feature	NG protocol, max 1000 entries, ARP protocol, max 1000 entries
	L3 network management function, IPV4/ IPV6 dual-stack management
	IPV6 dynamic routing OSPFv3, RIPng, IPV6 management, routing 1000
	entries
	L3 routing and forwarding, support communication between different
	network segments and different VLAN
	VLAN based on MAC, VLAN based on the protocol
VLAN	GVRP VLAN protocol, Port configuration of Access, Trunk, Hybrid
	(4K) VLAN based on port, IEEE 802.1q, Voice VLAN, QinQ configuration
Dort Aggregation	LACP dynamic aggregation, Static aggregation, Max 14 aggregation groups
Port Aggregation	and max 8 ports per group.
Channing Tree	STP BPDU Guard, BPDU filtering and BPDU forwarding
Spanning Tree	STP (IEEE802.1d), RSTP (IEEE802.1w), MSTP (IEEE802.1s)
ERPS Ring Network	ERPS, Recovery time less than 20ms, ITU-T G.8032
	MLD Snooping, Multicast VLAN
Multicast	User quick log out, MVR (Multicast VLAN Registration)
	IGMP Snooping v1/v2/v3 and 1024 multicast groups at most
Mirroring	Bidirectional traffic mirroring for basic ports
Mirroring	Supports 1-to-multiple mirroring, supports up to 4 port sessions

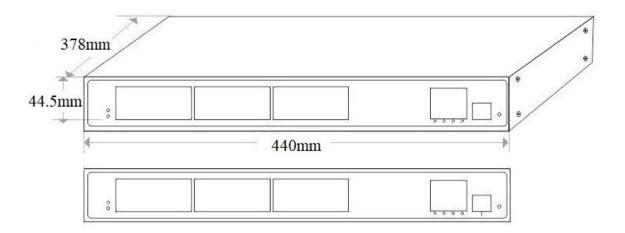
	Flow-based rate limiting, Flow-based redirection
0.00	Queue scheduling algorithm (SP, WRR, SP+WRR)
QoS	Flow-based packet filtering, 8*Output queues of each port
	802.1p/ DSCP priority mapping, Diff-Serv QoS, Priority mark/ remark
	ACL distribution based on port and VLAN
	L2-L4 packet filtering function, matching the first 80 bytes message, and
ACL	provides ACL definitions based on source MAC address, destination MAC
	address, source IP address, destination IP address, IP protocol type,
	TCP/UDP port, TCP/UDP port range, VLAN, etc.
	Port based IEEE802.1X authentication
	SSL guarantees data transmission security
	Quad binding function of IP+MAC+VLAN+ports
	MAC address learning limit, MAC address black hole
	IP Source Guard function, AAA& RADIUS certification
Security	Anti DoS attack, Port broadcast message suppression
	Hierarchical user management and password protection
	SSH 2.0 provides a secure encrypted channel for user login
	Host data backup mechanism, ARP intrusion detection function
	Port isolation, IP source address protection, ARP message speed limit
	function
DHCP	DHCP Client, DHCP Snooping, DHCP Server
	NTP clock, Viewing CPU Instant Utilization Status
	FTP, TFTP file upload and download management
	One click restore, Web network management (https)
Management	Cable status check, Ping detection, System work log
	SNMP V1/V2/V3, Link Layer Discovery Protocol(LLDP)
	ONV-NMS platform cluster management (LLDP+SNMP)
	Console/ Telnet/ CLI/ SSH command line configuration
System	Web browser: Mozilla Firefox 2.5 or higher, Google Chrome V42 or higher,



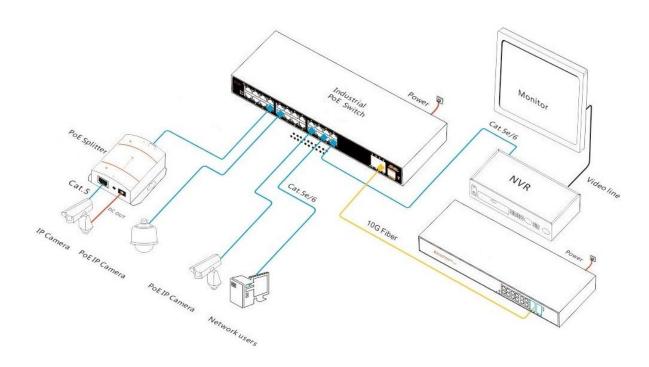
Cat5 and above Ethernet cable

TCP/IP, network adapter, and network operating system (such as Microsoft Windows, Linux, Mac OS X) installed on each computer in the network Cat5 and above Ethernet cable

DIMENSION



APPLICATION



ORDERING INFORMATION

Model	Description	Built-in Power Supply
ONV-IPS58028PFM	L3 managed industrial PoE switch with 24*10/100/1000M RJ45 ports and 4*1/10G uplink SFP+ fiber ports. Port 1-24 can support IEEE 802.3	2*400W
ONV-IPS58028PFM-at	af/at PoE standard. It built-in redundant dual power supply and standard 1U/19" cabinet installation.	2*600W
Note: The optical module is not included and needs to be purchased separately.		

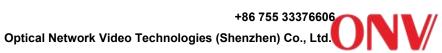
PACKING LIST

	Content	Qty	Unit
	28-port 10G uplink managed industrial PoE switch	1	Set
	RJ45-DB9 Adapter Cable	1	PC
Packing List	AC Power Cable	1	PC
	Mounting Kits (Hanging Ear)	1	Set
	User Guide	1	PC
	Warranty Card and Certificate of Conformity	1	PC

OPTICAL MODULE

Product	Model	Description	Unit
1.25G	2630-G	Industrial SFP optical module, 1.25G multi-mode dual fiber 850nm, transmission distance: 550m, LC interface, supports DDM function and hot plugging.	PC
Optical Module	2632-G	Industrial SFP optical module, 1.25G single-mode dual fiber 1310nm, transmission distance: 20km, LC interface, supports DDM function and hot plugging.	PC

	2612-T-G	Industrial SFP optical module, 1.25G single-mode single fiber TX1310nm/ RX1550nm, transmission distance: 20km, LC interface, supports DDM function and hot plugging.	PC
	2613-R-G	Industrial SFP optical module, 1.25G single-mode single fiber TX1550nm/ RX1310nm, transmission distance: 20km, LC interface, supports DDM function and hot plugging.	PC
	2612-T-G-SC	Industrial SFP optical module, 1.25G, single-mode single fiber TX1310nm/ RX1550nm, transmission distance: 20km, SC interface, supports DDM function and hot plugging.	PC
	2613-R-G-SC	Industrial SFP optical module, 1.25G, single-mode single fiber TX1550nm/ RX1310nm, transmission distance: 20km, SC interface, supports DDM function and hot plugging.	PC
	6630-G	Industrial SFP+ optical module, 10G multi-mode dual fiber 850nm, transmission distance: 300m, LC interface, supports DDM function and hot plugging.	PC
10G Optical	7832-G	Industrial SFP+ optical module, 10G single-mode dual fiber 1310nm, transmission distance: 20km, LC interface, supports DDM function and hot plugging.	PC
Module	7832-33-G	Industrial SFP+ optical module, 10G single-mode single fiber TX1330nm/ RX1270nm, transmission distance: 20km, LC interface, supports DDM function and hot plugging.	PC
	7832-27-G	Industrial SFP+ optical module, 10G single-mode single fiber TX1270nm/ RX1330nm, transmission distance: 20km, LC interface, supports DDM function and hot plugging.	PC



RELATED PRODUCT

Model	Description
	L3 managed industrial PoE switch with 24*10/100/1000M RJ45 ports
	and 8*100/1000M SFP fiber combo ports and 4*1/10G uplink SFP+ fiber
ONV-IPS58036PFM	ports. Port 1-24 can support IEEE 802.3 af/at PoE standard. It can
	support 2AC+DC redundant power supply input and standard 1U/19"
	cabinet installation.
	L3 managed industrial PoE switch with 48*10/100/1000M RJ45 ports
ONV-IPS58052PFM	and 4*1/10G uplink SFP+ fiber ports. Port 1-48 can support IEEE 802.3
	af/at PoE standard. It can support 2AC+DC redundant power supply
	input and standard 1U/19" cabinet installation.

CONTACT US

ONV Optical Network Video Technologies (Shenzhen) Co., Ltd.

Tel: 0086-755-33376606

Fax: 0086-755-33376608

WeChat: ONV-PoE-IoT

Email: onv@onv.com.cn

Skype: onv@onv.com.cn

Website: www.onvcom.com

Headquarter Address: Room 1003, Block D, Terra Building, Futian District, Shenzhen

Factory Address: Building B3, Galaxy Artificial Intelligence Industrial Park, No. 333,

Zhongkai 6th Road, Chenjiang Street, Zhongkai High-tech Zone, Huizhou

